

Wellbeing Why it matters to health policy

Health is the top thing people say matters to their wellbeing

What difference does it make?

A policy focus on wellbeing can lead to....

A fresh and innovative approach to policy making that supports the Whitehall review of the policy profession

The Civil Service Reform Plan made a number of commitments to improve policy making including ensuring Civil Servants working on policy have the necessary skills and expertise, can use up to date tools and techniques and have a clear understanding of what works in practice. Looking at policy through a wellbeing lens offers a fresh perspective .

 Improving subjective wellbeing (SWB) is a worthy goal in its own right and can be instrumental to other outcomes – physical health, getting into work and productivity.

 SWB can be improved through marginal changes to policies and services e.g. increasing compassion and kindness in hospitals. This means we can build wellbeing into a wide range of policies and services. "Eureka moment"... "It makes [wellbeing] more solid, tangible"..."It gave 'confidence'; 'credibility'" ... "[helps people] 'relate to the concept [of mental wellbeing] and address it"... Feedback from LAs after using

a measure of wellbeing

Improved wellbeing **and** improved health outcomes

Which may ultimately reduce the healthcare burden

A wellbeing perspective facilitates:
Innovation
Earlier intervention/prevention
Joined up policies and services

For (social) policy makers in Whitehall subjective wellbeing will be most relevant to decision-making and provide the greatest source of policy innovation – along with other relevant objective wellbeing measures

"...it was really refreshing to look at the policy from the 'person as a person' perspective rather than just what the system does and how processes work..." VOPP Policy Lead

The Wellbeing Toolkit includes a range of exercises developed by the Cabinet Office:

- Stakeholder Wellbeing Analysis
- Time and Adaptation Analysis
- Wellbeing Drivers Analysis
- Policy Stretch Analysis
- Quick Wins Checklist

We have applied the toolkit in a small number of areas so far, including:

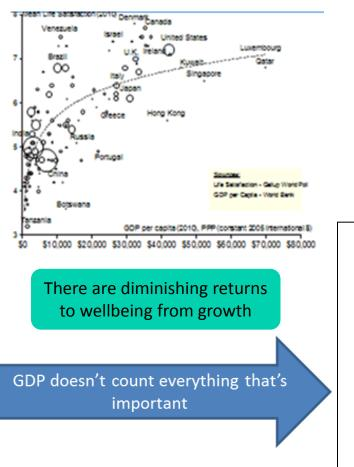
Keogh Review on Cosmetic Surgery	Vulnerable Older People Plan (VOPP)		
Cosmetic surgery <i>could</i> be good for wellbeing	Wellbeing issues considered in the Plan but not explicitly communicated		
the balance of provision slightly more towards public rather than private sector	Plan is currently system focused; is important to remember what impacts wellbeing of older people		
Importance of prevention and challenging social norms; difference between attitudes and behaviours	Exposed risk of initial negative impact of those working in the system, e.g., GPs		


Why wellbeing matters to health

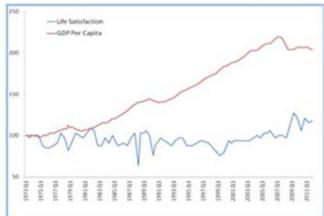
Wellbeing:

- Adds years to life
- Improves recovery from illness
- Is associated with positive health behaviours in adults and children
- Is associated with broader positive outcomes
- Influences the wellbeing and mental health of those close to us
- Affects how staff and health care providers work
- Has implications for decisions for patient care practises and services
- Has implications for treatment decisions and costs
- Affects decisions about local services
- Has implication for treatment decisions and costs
- May ultimately reduce the healthcare burden

Many countries now focus on wellbeing







There has been little change in wellbeing in the UK over 40 years

GDP counts things that are associated with decreases in wellbeing

We need better measures of social progress

The National and International Agenda









A 1						П
N.	af	ш	n	\mathbf{n}	2	П
	a	ы	U		a	u

- Cross Government Wellbeing Policy Steering Group
- Cross Government Social Impacts Task Force
- ONS Measuring National Wellbeing (MNW) programme
- Legatum Institute Commission
- 'What Works' Centre on wellbeing

International

- UN 20 March 2013 the first ever International Day of Happiness
- OECD 'Your Better Life' index
- WHO 'Health 2020' monitoring framework – expert group on wellbeing
- Eurostat EU SILC wellbeing module







What is wellbeing?

Definition

Wellbeing is about feeling good and functioning well and comprises an individual's experience of their life; and a comparison of life circumstances with social norms and values. Wellbeing exists in two dimensions:

Subjective wellbeing (or personal wellbeing) asks people directly how they think and feel about their own wellbeing, and includes aspects such as life satisfaction (evaluation), positive emotions (hedonic), and whether their life is meaningful (eudemonic).

The 'Wheel of Wellbeing' – 10 domains/41 measures¹

Objective wellbeing is based on assumptions about basic human needs and rights, including aspects such as adequate food, physical health, education, safety etc. Objective wellbeing can be measured through self-report (e.g., asking people whether they have a specific health condition), or through more objective measures (e.g., mortality rates and life expectancy).

Measurement

'The ONS 4'

- 1. Overall, how satisfied are you with your life nowadays?
- 2. Overall, to what extent do you feel the things you do in your life are worthwhile?
- 3. Overall, how happy did you feel yesterday?
- 4. Overall, how anxious did you feel yesterday?



Other aspects of wellbeing alongside personal wellbeing include: relationships; health; what we do; where we live; personal finance; education and skills; the economy; governance; the natural environment

The Warwick Edinburgh Mental Wellbeing Scale (WEMWBS)

A validated measure of mental wellbeing that has been used, among other things, to assess the impact of health interventions on individual wellbeing and to track the mental wellbeing of the nation through the ONS 'Wheel of Wellbeing'

				elad2	
STATEMENTS	None of the time	Rarely	Some of the time	Often	All o
I've been feeling optimistic about the future	1	2	3	4	5
I've been feeling useful	•	1	•		•
I've been feeling relaxed	4	2	3	4	- 5
I've been feeling interested in other people	1	2	9	•	•
Tive had energy to spare	1	2	3	4	5
I've been dealing with problems well	1	1	1	4	•
I've been thinking clearly	1	2	3	4	5
The been feeling good about myself	1	-	•		•
The been feeling close to other people	1	2	3	4	5
I've been feeling confident	1		1		-
I've been sible to make up my own mind about things	1	2	3	4	5
I've been feeling loved	•			-	•
I've been interested in new things	1	2	3	4	5
The been feeling cheerful	1	-		-	

Healthy life expectancy at birth Subjective reports of health

Percentage who report a long term illness or disability

Percentage who were somewhat, mostly or completely satisfied with their health

Percentage with some evidence indicating probable psychological disturbance or mental ill health (GHQ 12)

6

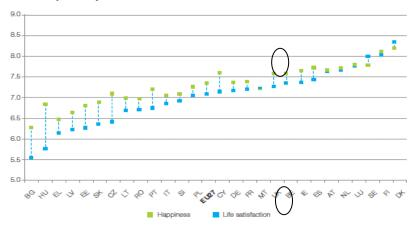
Where is the UK internationally?

Large-scale surveys collect data from EU and OECD countries on subjective and objective wellbeing

The UK's position in most rankings is stable, but the UK **improved** considerably in **child life satisfaction rankings** between 2007 and 2011⁴

The relationship between self-reported health and subjective wellbeing is smaller in the UK than it is across Europe: people with poor health are not as likely to have poor wellbeing, compared with other European countries⁵

The relationship between age and happiness in the UK is different than the Europe-wide trend: happiness decreases with age across the EU, but increases in the 65+ age group in the UK. However, it subsequently declines in the oldest old²



Source: European Quality of Life Survey, 2012

The UK is **above** average for:

- Life satisfaction (18th of 36)¹
- Meaning in life (9th of 27)²
- Happiness (10th of 27)²
- Self-reported health (10th of 36)¹

Child life satisfaction (14th of 29)4

The UK is **below** average for:

- Mental wellbeing (20th of 27)²
- Child self-reported health (24th of 38)³

Denmark performs consistently well on measures of subjective wellbeing

The Netherlands
performs well on
measures of subjective
wellbeing, especially
among children

Greece and Ireland perform well on objective wellbeing

Spain and **Greece** perform well on both **children's** objective and subjective wellbeing

Switzerland performs well on both **subjective** and **objective** wellbeing indicators for adults

What is the UK story?

"Traditional measures of progress such as Gross Domestic Product (GDP) have long been recognised as an incomplete picture of the state of the nation. Other economic, social and environmental measures are needed alongside GDP to provide a complete picture of how society is doing"¹

Economic

"The recession in 2008 led to a sharp fall in GDP and impacted on income and debt levels at both the national and household level. Real income has fallen as inflation has grown faster than incomes, and the public sector debt ratio has increased" 1


Social

"In terms of our health, which is one of the most important influences on our wellbeing, our 'healthy' life expectancy has increased as has our overall satisfaction with health"

Environmental

"Nationally, the proportion of protected areas, including land and sea has increased. Globally, emissions and energy consumption have fallen and use of renewable energy has increased during the last decade"¹

Analysis from the Annual Population Survey shows that:



Self-reported health had the strongest association with all the measures of subjective wellbeing. 'Life satisfaction' scores for those who said they were in bad health were lower on average than for people who reported good or very-good health³



The second strongest was employment status – people who are unemployed have significantly lower levels of 'life satisfaction', 'happy yesterday' and 'feeling worthwhile', and higher 'anxious yesterday', than the employed³



The third was relationship status – people who are married or in a civil-partnership gave higher ratings for 'life satisfaction', 'feeling worthwhile' and 'happiness yesterday' than those in other relationship categories³

Trends

According to the latest findings from the ONS Annual Population Survey, there were small improvements in personal wellbeing in the UK between 2011/12 and 2012/13. The percentage of people reporting higher levels of life satisfaction, feeling that the things they do in life are worthwhile and happiness levels all increased while the percentage reporting higher levels of anxiety declined²

Between 2011/12 and 2012/13 there was a small but significant improvement in anxiety levels among those who rated their health as 'very good', 'good', or 'fair'. There were no significant changes for any wellbeing measures among those who rated their health negatively²

Adds years to life

Increases life expectancy

Life expectancy is a measure of <u>objective</u> wellbeing. Healthy life expectancy is one of the four indicators in the health domain of the ONS wellbeing framework Life expectancy at birth in England and Wales has increased consistently and steadily over time, from 71.0 years for males and 77.0 years for females in 1980-1982 to 78.7 years for males and 82.6 years for females in 2009-2011¹.

Life expectancy in the UK is currently 78.7 years for men and 82.6 years for women

May be more protective than negative wellbeing is detrimental

Wellbeing is associated with a 19% reduction in all cause mortality in healthy populations Negative emotions predict mortality and positive emotions predict longevity.
Wellbeing is associated with reduced mortality in both healthy and diseased populations. This may be mediated by social networks³, or self reported health and physical activity⁴.

Specifically, high levels of wellbeing are associated with a 19% reduction in all cause mortality and a 29% reduction in cardiovascular mortality in healthy populations, and a 23% reduction in mortality in patients with renal failure⁵.

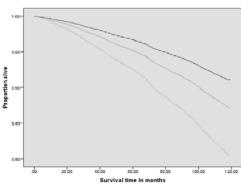
Subjective wellbeing can add 4-10 years to life

Influences health and longevity in healthy populations

Subjective wellbeing is predictive of mortality after controlling for initial health. This has been found across a number of health conditions including depression, anxiety, coronary heart disease and cancer. It is estimated that high levels of subjective wellbeing can increase life by 4 to 10 years compared to low levels of subjective wellbeing².

Associated with survival in older populations

Survival over an average of more than nine years was associated with greater enjoyment of life. Effects were large, with the risk of dying being around three times greater among individuals in the lowest (compared with the highest) third of enjoyment of life. These effects were independent of age, sex, ethnicity, wealth, education, baseline health and other factors⁶. Similarly, a one unit increase in positive affect was associated with an 18% decrease in mortality risk in those aged 65 and over⁴.



Survival curves showing the proportion of people who were alive in the highest (darkest), medium (middle) and lowest (lightest) tertile of enjoyment of life.

Survival of more than 9 years was associated with enjoyment of life in older adults.

²Diener & Chan (2011). Happy people live longer: subjective wellbeing contributes to health and longevity
³Xu & Roberts (2010). The power of positive emotions: it's a matter of life or death – subjective wellbeing and longevity over 28 years in a general population

³Weist & Schuz (2011). Subjective wellbeing and mortality revisited: differential effects of cognitive and emotional facets on well ⁵Chida & Steptoe (2008). Positive psychological wellbeing and mortality: a quantitative review of prospective observational studies. ⁶Steptoe, Demakakos & de Oliverira (2012). The psychological wellbeing and health functioning of older people in England.

Improves recovery from illness

Wellbeing can protect against developing illness

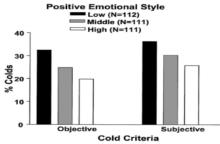
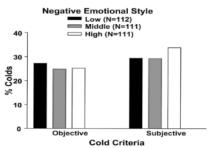


Fig. 1. Positive emotional style (by interviews) and incidence of clinical (infection + illness) colds using objective and subjective criteria for



rig. 2. Negative emotional style (by interviews) and incidence of clinical (infection + illness) colds using objective and subjective criteria for

Greater resistance to developing illness

Subjective wellbeing can protect against developing illnesses. For example, a tendency to experience positive emotions was associated with greater resistance to developing the common cold. Additionally, people who had a tendency to experience negative emotions reported more unverified health complaints¹.

Low wellbeing is associated with slower wound healing

Aids wound healing

Stress (a proxy for wellbeing) can lead to slower wound healing. For example, wound healing can take 24% longer in those who are exposed to stress³. Being married or in a relationship is good for people's wellbeing, however couples who experience marital conflict also experience slower wound healing⁴.

High wellbeing can undo harmful physiological effects by speeding up recovery

Can undo the negative effects of negative emotions

Positive emotions can undo the negative effects of negative emotions on health. Negative emotions generate increased cardiovascular activity, and positive emotions can undo harmful physiological effects by speeding physiological recovery to desirable levels².

Those with high wellbeing are more likely to recover and survive from illness

An additional protective role in the course of physical illness

Subjective wellbeing can protect people when they have a physical illness. For example, those with a more negative emotional style tend to have a poorer immune system and may be at more risk of illness than those with a positive emotional style⁵. Additionally, patients with high baseline levels of wellbeing were 1.14 times more likely to recover and survive from an illness than those with low baseline levels of wellbeing⁶.

Although this effect is small, it can have large impact on the population as diseases are very prevalent in the population.

¹Cohen, Doyle, Turner, Alper & Skoner (2003). Emotional style and susceptibility to the common cold. ²De Neve, Diener, Tay & Xuereb (2013). The objective benefits of Subjective Wellbeing.

³Kiecolt-Glaser, Marucha, Malarkey, Mercado & Glaser (1995). Slowing of wound healing by psychological stress.

⁴Kiecolt-Glaser, Loving, Stowell, Malarkey, Lemeshow & Glaser (2005). Hostile marital interactions, proinflammatory cytokine production and wound healing.
⁵Barak (2006). The immune system and happiness.

Is associated with positive health behaviours in adults

People with high wellbeing are more likely to have a healthy diet, engage in physical activity and less likely to smoke

Smoking

Smoking is associated with people's levels of wellbeing. Men who do not smoke have been found to have higher levels of wellbeing than men who smoke. Women who have ever smoked in the past have been found to have lower levels of wellbeing than women who have never smoked¹.

There is evidence of a causal link between smoking and wellbeing; quitting smoking tends to reduce anxietv².

> Smoking is associated with lower levels of wellbeing, with evidence of a causal link.

Physical Activity

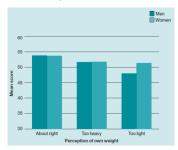
Physical activity can reduce anxiety and depression and reduces reactivity to psychosocial stressors³.

Adults who met the guidelines for physical activity reported the highest levels of wellbeing4.

Obesity and Diet

People of normal weight have been found to have highest wellbeing scores compared with those who were overweight or obese. Similarly, those who perceived themselves to be the right weight had highest wellbeing scores4.

There is a dose relationship between the number of portions of fruit and vegetables consumed per day and levels of wellbeing in adults: an increase in the number of portions consumed corresponded with an increase in wellbeing¹.



Moderate levels of alcohol consumption has been associated with higher levels of wellbeing.

Being a normal weight and perceiving yourself to be the right weight are both associated with higher levels of wellbeing.

Alcohol and Drug Consumption

People's drinking habits are affected by the habits of their friends and family, for example drinking similar amounts to their social contacts⁵.

Alcohol can be causal factor for depression⁶, however moderate levels of consumption have been better cognition, higher levels of wellbeing and fewer depressive symptoms⁷. Additionally, moderate consumption interacts with sociability and can be associated with higher levels of wellbeing.

45% of the drug dependant population were found to have a psychiatric disorder compared to 12% of the non-drug dependant population⁶.

Chanfreau et al (2013). Predicting Wellbeing

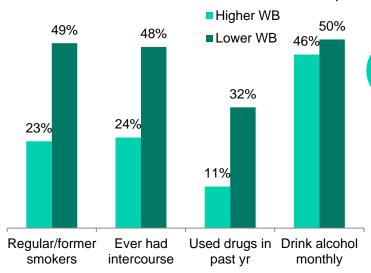
Lang et al (2006). Moderate alcohol consumption in older adults.

Is associated with health behaviours among children and young people

High wellbeing is associated with fewer health risk behaviours among 15 to 17 year olds

Higher levels of wellbeing was associated with a lower likelihood of having engaged in health risk behaviours, such as smoking, intercourse or drug use, among 15 to 17 year olds¹.

Girls between 11 and 15 who engage in multiple risk behaviours are more likely to have low levels of wellbeing. 11 (but not 13 and 15) year old boys also show this association.²



Source: Lifecourse Tracker, Baseline 2012. 15-17 year olds.

Physical activity is associated with positive wellbeing, especially among younger children

Sports club participation is associated with higher emotional wellbeing for five year olds³, and lower ratings of child unhappiness from parents of 7 year olds⁴.

In a study of children aged 10-11 years, **objectively measured physical activity** (from accelerometers) was associated with higher levels of wellbeing⁵.

Excessive screentime is linked to lower wellbeing

Excessive levels of screentime (four or more hours a day) are associated with lower levels of wellbeing across children aged 5 to 15^{3,4,5}

Some health behaviours appear unrelated to wellbeing among children and young people, in spite of associations among adults.

Children and young people's **diet** appears to have no association with wellbeing after controlling or other factors⁴.

Young people's **self-reported physical activity** level was not associated with wellbeing after controlling for other factors⁴, although this may be due to the errors inherent in self-report measures: studies using objective measures of activity (accelerometers) have found positive associations⁵.

Drinking alcohol among 11-17 year olds does not appear to be associated with wellbeing, after taking into account other factors^{2,4}.

Lifecourse Tracker Research, Survey of young people (aged 11-17): Summer 2012 baseline. Research presentation for the Department of Health ²Brooks et al. (2011). Health Behaviours in School Age Children 2009/2010: England Report

³Griffiths et al (2010). Associations between sport and screen-entertainment with mental health problems in 5-year-old children ⁴NatCen (2013). Predicting Wellbeing. *Report commissioned by the Department of Health*

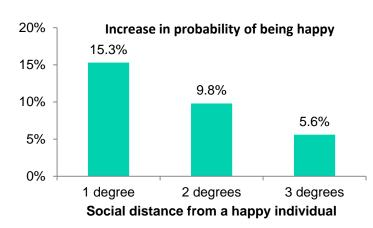
⁵ Page et al (2010). Children's screen viewing is related to psychological difficulties irrespective of physical activity

Influences the wellbeing and mental health of those close to us

Spreads through social networks

Happiness spreads through social networks: people whose social contacts become happy are more likely to become happy themselves, but even our contacts' contacts, and their contacts, can influence our happiness. This effect is strongest for friendships which are mutually reciprocated.¹

Even people we are not emotionally close to can affect our happiness: people whose next door neighbours become happy are more likely to become happy themselves.



Source: Framingham Heart Study. Fowler & Christakis (2008).

A nearby friend who becomes happy increases your probability of becoming happy by 63%

Researchers theorise that the spread of happiness in social networks may be due to 'emotional contagion', where people 'catch' emotional states from those near to them (both emotionally close and physically close). However, cognitive measures of wellbeing, such as life satisfaction, are linked within families and across distances: parents' life satisfaction is predicted by that of their adult children, even if they live a considerable distance apart.²

Parents' and children's wellbeing and mental health are strongly linked, even after children have left home

Increases the wellbeing of our partners

The wellbeing of an individual's partner has implications for their own wellbeing. Having a partner with higher levels of wellbeing is associated with higher levels of personal wellbeing, but having a partner with low levels of wellbeing is worse than having no partner at all.³

Partners who live together have a stronger influence on each others' wellbeing than those who live apart

Influences the wellbeing of our children

Parents' mental health and wellbeing are strongly associated with their children's.

Mothers' risk of mental illness predicts the onset and persistence of emotional disorders in children aged 5-16⁴, and maternal mental health difficulties are associated with low levels of wellbeing among children at even younger ages (age 3-5).⁵

Mothers' wellbeing is also associated with children's wellbeing scores between the ages of 11 and 15: increases in mothers' scores were associated with increases in children's.³

¹Fowler & Christakis (2008). Dynamic spread of happiness in a large social network: longitudinal analysis over 20 years in the Framingham Heart Study. ²Schwarze (2004). Living conditions of children and parental well-being – Evidence from German data on life satisfaction.

³NatCen (2013). Predicting Wellbeing. *Report commissioned by the Department of Health.*

 ⁴Clements et al (2008). Three years on: Survey of the development and emotional wellbeing of children and young people.
 5Kiernan & Huerta (2008). Economic deprivation, maternal depression, parenting and children's cognitive and emotional development in early childhood.

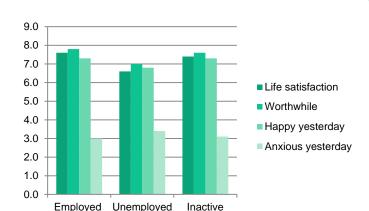
Is associated with broader positive outcomes

Unemployment is strongly associated with a reduction in life satisfaction

Employment

The average life satisfaction rating of unemployed people is 6.6 out of 10 compared to 7.6 for employed people (see graph below)1.

Unsurprisingly higher income has been related to higher well-being. However it has been found that it is relative **income** is the key factor 2,10 .



Education

Those who have spent less time in education have been found to have higher levels of depression and anxiety8.

Higher levels of qualifications and continued formal and informal learning have been found to be associated with greater individual subjective wellbeing⁹.

> **Education has been** found to be a virtually universal correlate of wellbeing

Commuting

Commuting has been linked with a variety of negative effects to well-being and has negative effects on overall life satisfaction⁶.

If the method of commuting is more active however (walking or cycling etc.) this could also affect well-being via positive health effects (physical and mental)⁷.

Marriage has been found to be a strong correlate of happiness. Conversely, social isolation reduces wellbeing

Relationships

Married people have the highest life satisfaction scores at 7.8/10, compared to 7.6 for cohabiters, 7.2 for singles, 7.3 for widowers and 6.8 for divorcees1.

Social isolation reduces wellbeing. People with no friends have 13% lower probability of being very satisfied compared to those who have at least one friend4.

Crime

There is a strong negative relationship between rates of violent crime in an area and the wellbeing of residents⁵. Individuals living in more disadvantaged neighbourhoods lacked access to parks they considered safe and as a result were less likely to participate in physical activities than those in more affluent neighbourhoods¹¹.

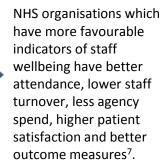
⁵New Economics Foundation (2012). Well-Being Evidence for Policy 6Novaco and Gonzales (2009), Commuting and Well-Being.

²Helliwell and Putnam (2004). The Social Context of Wellbeing ³Fowler and Christakis (2008). Dynamic Spread of Happiness in a Large Social Network ⁹ONS (2012). Measuring National Well-Being, Education and Skills

⁴Lelkes (2006). Knowing What is Good for You.

Affects how health care sector staff and providers work

Staff wellbeing is important in its own right and it can improve the quality of both patient experience and health outcomes.



The Education Outcomes Framework

promotes valuing and investing in staff wellbeing. Staff feel valued if they are being invested in, which in turn helps foster higher levels of wellbeing8.



The Government's response to Dame Carol Black's 2008 review¹ included a recommendation to review the health and wellbeing of NHS staff².

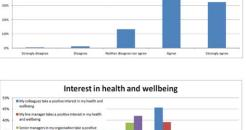


80% of NHS staff believed that their health impacted on the quality of care that they could deliver³

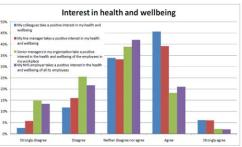
Wellbeing affects patient services

Where patients rate their care as 'bad', staff also feel their wellbeing is low, with high job demand and burnout risks. Where patients rate their care as 'good', staff feel much more supported, in a good team and with high job satisfaction⁶.

> 40% of NHS staff believed that their employer proactively supported their health and wellbeing³



The health and wellbeing of staff impacts on the level of patient care



Boorman concluded

"...protecting and improving staff health is not a fluffy, cuddly thing to do, but rather a key enabler to support improvements in high quality care, patient satisfaction and improved efficieny"4.



Public Health Responsibility Deal

The Public Health Responsibility Deal's Health at Work Network is committed to actively supporting the workforce to lead healthier lives. There is a specific pledge on mental health and wellbeing, which includes providing all staff with the environment, knowledge and tools to develop and maintain emotional resilience and mental wellbeing⁵.

Raleigh et al (2009). Do associations between staff and patient

RAND Europe (2011). Use of outcomes metrics to measure quality in

feedback have the potential for improving patient experience?

education and training of health care professionals

²Department of Health (2009). NHS Health and Wellbeing

³Van Stolk et al (2009). NHS staff perception research

Boorman (2010). Health and wellbeing of the NHS workforce

Has implications for patient care practises and services

Patients want prompt, kind and compassionate care and they are aware of the influence of the workplace on staff behaviours wards patients¹

Patients' experience of care is an important factor or their health and wellbeing

People are concerned with their health but they also care about their experience of illness and the services they receive.

How patients experience care can be an important factor alongside the actual medical treatment they receive. Consideration of patient choices and their care environment (e.g., flowers, pictures in hospitals or care homes) can have a positive impact on how quickly someone recovers and can impact on their longevity⁴.

Factors linked with staff wellbeing, patient satisfaction and patient outcomes include:

Good local (team)/work-group climate
High levels of co-worker support
Good job satisfaction
Good organisational structure
Perceived organisational support
Lower emotional exhaustion
Supervisor support

"We all have an innate capacity to be compassionate.....it is something that can be cultivated"²

Compassion is important in healthcare

A number of government reviews have reaffirmed the importance of compassion in healthcare:

- Winterbourne View Review (2001)
- Francis Inquiry (2005-9)
- Keogh Review (2013)

There is a (causal) link between staff who have autonomy in their jobs and who work in a supportive environment, and patient satisfaction with the care they receive and patient outcomes³.



Invest in staff wellbeing
High patient satisfaction
Faster recovery
Increased longevity



²Wasner et al (2005). Effects of spiritual care training for palliative care professionals

³Maben et al (2012). Exploring the relationship between patients' experiences of care the influence of staff motivation ⁴Thin (2010). Social happiness – Theory into policy and practice

Affects decisions about the range of local services

The **Public Health Outcomes Framework (PHOF)** ¹, the NHS Outcomes Framework (NHSOF)² and the Adult Social Care Outcomes Framework (ASCOF) ³ all include wellbeing indicators



Many factors influence public health over the course of a lifetime. Public health has been integrated into local government and services will be planned and delivered in the context of the broader social determinants of health. The NHS, social care, the voluntary sector and communities will all work together to make this happen.¹

Some local areas already have established wellbeing programmes and services



Health and wellbeing boards have strategic influence over commissioning decisions across health, public health and social care. Boards bring together clinical commissioning groups and councils to develop a shared understanding of the health and wellbeing needs of the community. They undertake a Joint Strategic Needs

Assessment (JSNA) and develop a joint strategy for how these needs can be best addressed - including recommendations for joint services across health and care.

Other services that impact on health and wellbeing such as housing and education provision will also be addressed.⁴

Public Health England (PHE) is the new national delivery organisation of the public health system. It works with partners across the public health system and in wider society to:

- > deliver support and enable improvements in health and wellbeing in the areas set out in this outcomes framework
- > design and maintain systems to protect the population against existing and future threats to health.¹

Local authorities have set up statutory health and wellbeing boards to drive local commissioning and integration of all health services, based upon local needs, giving new opportunities to improve the health and wellbeing of local communities right across the life course.

Local authorities commission public health services on their populations' behalf, resourced by a ring-fenced grant, and put health and wellbeing at the heart of all their activity.¹

The Big Lottery Fund is funding and evaluating local wellbeing projects.⁵

¹Department of Health (2012). Public Health Outcomes Framework ²Department of Health (2011). NHS Outcomes Framework ³Department of Health (2012). Adult Social Care Outcomes Framework ⁴Department of Health (2012). A short guide to Health and Wellbeing Boards ⁵Big Lottery Fund (2013). National Wellbeing Evaluation

Wellpeing on

Has implications for treatment decisions and costs

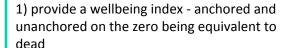
While people with good health tend to have high wellbeing this is not always the case – 38% of people with poor health have high wellbeing and 18% of people with good health have low wellbeing.1

A quality adjusted life year (QALY) is a measure of health which includes the quality of life and the quantity of life lived. Quality of life is measured on a scale where zero is dead and 1 is perfect health. Under some methods for calculating quality of life, quality of life can be negative, i.e. worse than being dead. For example, if a policy intervention improves quality of life from 0.25 to 0.75 (i.e., by 0.5) and this effect lasts 5 years, then this policy has a benefit of 2.5 QALYs. (0.5 x 5 years)

The OALY has been criticised for not taking better account of wellbeing. Currently QALYs are underpinned by description of health (e.g. mobility, self care, pain, usual activities and depression/anxiety). How might policies change if wellbeing was used as the outcome rather than just health?

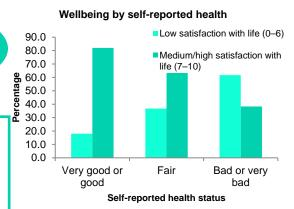
Weighting of health related quality of life measures would be better if they were based on people's experiences rather than their hypothetical preferences.

The Department has commissioned University of Sheffield to carry out research looking at how subjective wellbeing can be measured, valued and combined with EQ-5D. It will:



2) use the wellbeing index to weight the EQ-5D measure of health related quality of life which currently underpins QALYs.

The project is also examining basing measures of quality of life based on experience rather than hypothetical preferences. This project has an informal working group and should provide an interim report early next year.



This project is a step towards developing a broader measure of quality of life that can be used in economic evaluation. This means when QALYs are calculated, e.g., in cost benefit analysis for an impact assessment, the costs and benefits of a policy would take into account wellbeing, and therefore would become more integrated in the policy making process.



May ultimately reduce the healthcare burden

Delivery route to reduce the healthcare burden

Wellbeing is important to health and health is important to wellbeing. Healthier lifestyles and good health status are both associated with higher levels of wellbeing.

Therefore focusing policies on wellbeing could lead to improved wellbeing and also improved health outcomes. This could:

> Reduce the healthcare burden associated with an ageing population

Improve the UK's position internationally on health outcomes





What works to improve wellbeing?

Wellbeing demonstrates two way causality with a number of other variables across domains such as health, work and social relationships.¹

Social interventions

Effective interventions to improve relationships and reduce social isolation include:

- Timebanking
- Social prescriptions⁴
 For older people effective policies include:
- Befriending
- Community navigators
- Self help groups²

Learning interventions³

- Early education programmes are associated with:
- ➤ increased cognitive skills
- > school preparedness
- > better academic achievement
- positive effect on family outcomes

The Big Lottery Fund National Well-being Evaluation found a number of factors were key in projects aimed at improving wellbeing⁵:

- Identifying local need
- Taking a holistic approach
- Engaging the target group, understanding the barriers to participants involvement.
- Using safe, welcoming and easy to access venues
- Project staff who are empathetic and enthusiastic
- The use of volunteers in projects
- Imparting skills and knowledge to participants

Health interventions

- Increasing physical activity has been found to improve the wellbeing of older people.
- This can be delivered through community based exercise programmes.²

Policy interventions which can improve wellbeing include health, learning, work, environment, social inclusion, activity and relationships, and parenting and early years interventions

Work interventions²

- Improving employment chances
- Support for those recovering from mental health problems.
- Reducing mental health problems in the workplace.
- Promoting employee mental health in the workplace
- Reducing stigma and discrimination
- Reducing stigma in relation to mental health

Parenting and early years interventions²

Pre-school interventions have been found to be the most cost effective, followed by school age interventions.

Effective policies include:

- Skin to skin contact; kangaroo care
- Parental programmes
- Intensive family support and family recovery programmes

Employee mental health in the workplace has been promoted through²:

- > Early diagnosis and treatment at work
- Psychological interventions linked to causal factors
- Sustained contact between employers and staff when staff are absent, as well as contact between health care providers and employers

¹De Neve, Diener, Tay and Xuereb (2013)The objective benefits of subjective wellbeing ² Public Health England. Mental health and wellbeing: evidence reviews. Forthcoming.

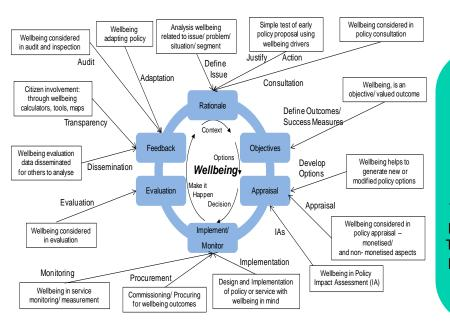
Public Health England, Mental health and wellbeing, evidence reviews, Forthcoming.
 3Anderson, et al (2003). The effectiveness of early childhood development programs: A systematic review

⁴Cooke et al (2011) Mental Wellbeing Impact Assessment

⁵CLES Consulting and new economics foundation, (2013). Big Lottery Fund National Wellbeing Evaluation: Final report.

What can we do about it?

Approach	Rationale
Direct Wellbeing Policies	Do more for people who have low levels of subjective wellbeing, or to tackle issues that cause lower levels of individual subjective wellbeing.
'Stretch'Policy	Stretch other policies/services to 'build in' what drives subjective wellbeing. What marginal changes can we make to policy which have big effects on wellbeing?
Measure: Add questions into Policy Surveys	Create pipeline of data and evidence across policy areas.
Analyse: Data that is already available	Opportunity to provide fresh new insights by policy area, geography, customer segments, frontline workers, patients etc. to support innovation.
Compare/ Appraise:	Compare the wellbeing impact of options. Use monetary or non-monetary appraisal techniques – which options deliver higher levels of wellbeing?
Evaluate:	SWB can be effective at capturing the social and emotional impact of interventions. Develop pipeline of evidence of 'What Works for Wellbeling'
Inform: Put wellbeing in hands of individuals	Not just about government decisions –can inform decisions on career, lifestyle (smoking), where to live etc.



FIVE WAYS TO WELLBEING¹

- Connect
- Be active
- Take notice
- ✓ Keep learning
- Give



Wellbeing should be an outcome alongside other, more objective, outcomes. Evaluation should be conducted quickly after an intervention to avoid the effects of adaptation.

If wellbeing is used in interventions and a significant change in reported levels of wellbeing is not reported, this does not necessarily mean the policy or intervention has failed or that it did not really change people's circumstances.

Wellbeing needs a genuine, long lifecourse perspective: just because something does not have an immediate association with wellbeing, it does not mean that it does not have a longer term association.

Homeostasis Theory – in normal populations wellbeing is actively controlled and maintained within a narrow 'set point' range of values.

70 to 80 percentage points is the optimum set-point range. This means that people revert back to their original level of wellbeing after positive and negative circumstances. Therefore, if someone reports similar levels of wellbeing as previously, this does not mean that their situation has not changed for the better.³

About 40% of wellbeing is explained by genetics and the remainder is explained by environmental factors (e.g., work, relationships, housing, health, income). However, while our DNA sequence does not change, the effect our DNA has on our lives can change. This challenges the concept of a 'wellbeing setpoint; and means that wellbeing levels are modifiable.²

¹nef (2011) Five Ways to Wellbeing

¹Howarth et al (forthcoming).

³Davern, Cummins & Stokes (2007). Subjective wellbeing as an affective—cognitive construct.

What can you do?

Managers can take account of wellbeing in their strategic and day-to-day decision making by...

Research, Data and Analysis

Add subjective well being questions to surveys and policy evaluations.

Analyse and interpret available research and data.

Communications

Develop and disseminate a wellbeing narrative to specific policy areas e.g. carers, care and compassion

Provide data to the public to inform their choices e.g. smoking and wellbeing

Policy

Run short well-being workshops to see how to stretch policy.

Build on what drives our wellbeing to other policies.

Offer an area for an open policy making 'innovation project'

Examples

Health survey for England

Local Wellbeing survey of 15 year olds

Reassessing how QALYs weight wellbeing

Examples

Publish 'Predicting Wellbeing' report PHE's 'Smart Restart' Campaign

Examples

Policy workshop on 'Keogh' review of cosmetic surgery recommendations, the Vulnerable Older People Plan, and alcohol strategy

Supported 'loneliness' as an innovation project

A Compendium of Factsheets

A compendium of wellbeing factsheets are available upon request

- 1. Overarching messages (the top 5 things to say about wellbeing)
- 2. Summary of key points
- 3. Series of short factsheets through the lifecourse:
 - Starting well
 - Developing well (under 11s)
 - Developing well (11-19 years)
 - Living well
 - Working well
 - Ageing well
- 4. Relationship between health and wellbeing
- 5. Relationship between lifestyle risk factors and wellbeing
- 6. Wellbeing and longevity
- 7. What works
- 8. International comparisons
- 9. Staff wellbeing, service delivery and health outcomes
- 10. Evidence gaps and current/on going research

Contacts

This narrative is an accurate representation of wellbeing and its relationship to health as of January 2014.

This narrative was prepared by the Health Improvement Analytical Team:

- Danielle De Feo
- Jane Barrett
- Jack Edwards
- Megan Hurst
- Joshua Green

For further information on wellbeing and health, or to discuss wellbeing in your policy area please contact:

Jane Barrett (jane.barrett@dh.gsi.gov.uk 020 797 23037)

Danielle De Feo (danielle.defeo@dh.gsi.gov.uk 020 797 23246)

Many countries now focus on wellbeing

1Stiglitz, Sen Fitoussi (2009). Report by the Commission on the measurement of economic performance and social progress. Available at: http://www.stiglitz-sen-fitoussi.fr/en/index.htm

What is wellbeing?

ONS (2013). Measuring what matters: Understanding the Nation's Wellbeing. Available at: http://www.ons.gov.uk/ons/interactive/well-being-wheel-of-measures/index.html

Where is the UK internationally?

OECD Your Better Life Index, 2013. Data access at http://stats.oecd.org/Index.aspx?DataSetCode=BLI; Index website: http://www.oecdbetterlifeindex.org/

²Eurofound (2012), Third European Quality of Life Survey - Quality of life in Europe: Impacts of the crisis, Publications Office of the European Union, Luxembourg. Data accessed and analysed at http://www.eurofound.europa.eu/surveys/smt/3eqls/index.EF.php?locale=EN

³Currie et al, (2012). Social determinants of health and well-being among young people. Health Behaviour in School-aged Children (HBSC) study: international report from the 2009/2010 survey. Report accessed at http://www.hbsc.org/publications/international/

⁴UNICEF Office of Research. (2007). Child poverty in perspective: An overview of child well-being in rich countries, *Innocenti Report Card* 7. UNICEF Innocenti Research Centre, Florence. Accessible online at http://www.unicef-irc.org/publications/pdf/rc7_eng.pdf; UNICEF Office of Research. (2013). Child Well-being in Rich Countries: A comparative overview, *Innocenti Report Card* 11, UNICEF Office of Research, Florence. Accessible online at http://www.unicef-irc.org/publications/pdf/rc11_eng.pdf

⁵European Values Survey (2008). Data accessed and analysed at http://zacat.gesis.org/webview/index.jsp; European Social Survey (2010). Data accessed and analysed at http://zacat.gesis.org/webview/index.jsp; Eurobarometer 66.3 (2006). Data accessed and analysed at http://zacat.gesis.org/webview/index.jsp; Eurobarometer 74.1 (2010). Data accessed and analysed at http://zacat.gesis.org/webview/index.jsp; Eurobarometer 74.1 (2010). Data accessed and analysed at http://zacat.gesis.org/webview/index.jsp; Eurobarometer 74.1 (2010). Data accessed and analysed at http://zacat.gesis.org/webview/index.jsp; Eurobarometer 74.1 (2010). Data accessed and analysed at http://zacat.gesis.org/webview/index.jsp

What is the UK story?

ONS. (2012). Measuring National Wellbeing: Life in the UK, 2012. Available at http://www.ons.gov.uk/ons/dcp171766_287415.pdf

²ONS (2013). Personal Wellbeing in the UK, 2012/13 [Online]. Available at http://www.ons.gov.uk/ons/dcp171778_319478.pdf

3 ONS (2013). Measuring National Wellbeing – What matters most to Personal Well-being?. Available at http://www.ons.gov.uk/ons/dcp171766_312125.pdf

Adds years to life

¹ONS Interim Life Tables for England and Wales 2009-2011

²Diener & Chan (2011). Happy people live longer: subjective wellbeing contributes to health and longevity. Applied Psychology: Health and Wellbeing, 3 (1), 1-43

³Xu and Roberts (2010). The power of positive emotions: it's a matter of life or death – subjective wellbeing and longevity over 28 years in a general population. *Health Psychology, 29* (1), 9-19

⁴Weist and Schüz (2011). Subjective wellbeing and mortality revisited: differential effects of cognitive and emotional facets of wellbeing on mortality. Health Psychology, 30 (6), 728-735

⁵Chida & Steptoe (2008). Positive psychological wellbeing and mortality: a quantitative review of prospective observational studies. Psychosomatic Medicine, 70, 741-756

⁶Steptoe, Demakakos & de Oliverira (2012). The psychological wellbeing and health functioning of older people in England. *The Dynamics of Ageing: Evidence from the English Longitudinal Study of Ageing 2002-10*

Improves recovery from illness

¹Cohen, Doyle, Turner, Alper & Skoner (2003). Emotional style and susceptibility to the common cold. Psychosomatic Medicine, 65, 652-657

²De Neve, Diener, Tay & Xuereb (2013). The objective benefits of Subjective Wellbeing. LSE Subjective Wellbeing Through the Life-course Project

³Kiecolt-Glaser, Marucha, Malarkey, Mercado & Glaser (1995). Slowing of wound healing by psychological stress. The Lancet, 346, 1194-1196

⁴Kiecolt-Glaser, Loving, Stowell, Malarkey, Lemeshow & Glaser (2005). Hostile marital interactions, proinflammatory cytokine production and wound healing. *Archives of General Psychiatry*, 62, 1377-1384

⁵Barak (2006). The immune system and happiness. *Autoimmunity Reviews*, *5*, 523-527

⁵Lamers, Bolier, Westerhof, Smith & Bohlmeijer (2012). The impact of emotional wellbeing on long-term recovery and survival in physical illness: a meta analysis. *Journal of Behavioural Medicine*, 35, 538-547

Is associated with positive health behaviours in adults

¹Chanfraeu, J., Lloyd, C., Byron, C., Roberts, C., Craig, R., De Feo, D., McManus, S (2013). Predicting Wellbeing. Prepared by NatCen Social Research for the Department of Health http://www.natcen.ac.uk/media/205352/predictors-of-wellbeing.pdf

²McDermott, M.S., Marteau, T., Hollands, G., Hankins, M., and Aveyard, P. (2013). Change in anxiety following successful and unsuccessful attempts at smoking cessation: cohort study. *The British Journal of Psychiatry*, 202, 62-67.

³Sport England (2013). Sport and Health. Available at http://www.sportengland.org/research/benefits-of-sport/health-benefits-of-sport/.

⁴Health and Social Care Information Centre (2013). Health Survey for England 2012. Prepared for the Department of Health.

⁵Rosenquist, J.N., Murabito, J., Fowler, J.H., and Christakis, N.A. (2010). Spread of alcohol use in a large social network. Annals of Internal Medicine, 152(7), 1-36

⁶Jane-Llopis, E., and Matytsina, I. (2006). Mental health and alcohol, drugs and tobacco: a review of the comorbidity between mental disorders and the use of alcohol, tobacco and illicit drugs. *Drugs and Alcohol Review, 25*(6), 515-536

⁷Lang, I., Wallace, R.B., Huppert, F.A., and Melzer, D. (2006). Moderate alcohol consumption in adults is associated with better cognition and wellbeing than abstinence. *Age and Ageing*, 36(3), 256-261

Is associated with health behaviours in children and young people

1GfK NOP Social Research. (2012). Lifecourse tracker research: Survey of young people (aged 11-17): summer 2012 baseline. Presentation for the Department of Health.

²Brooks, F., et al. (2011). HBSC England National Report: Findings from the 2010 HBSC study for England. Report accessed at www.hbscengland.com

³Griffiths, L. J. et al. (2010). Associations between sport and screen-entertainment with mental health problems in 5-year-old children. *International Journal of Behavioural Nutrition and Physical Activity*, 7, 30-40.

⁴Chanfraeu, J., Lloyd, C., Byron, C., Roberts, C., Craig, R., De Feo, D., McManus, S (2013). *Predicting Wellbeing*. Prepared by NatCen Social Research for the Department of Health http://www.natcen.ac.uk/media/205352/predictors-of-wellbeing.pdf

⁵Page, A. S., et al. 2010. Children's screen viewing is related to psychological difficulties irrespective of physical activity. Paediatrics. 125:5, e1011-e1017.

Influences the wellbeing and mental health of those close to us

¹Fowler, J. H. & Christakis, N. A. (2008). Dynamic spread of happiness in a large social network: longitudinal analysis over 20 years in the Framingham Heart Study. *British Medical Journal*, 337, a2338.

²Schwarze, J. (2004). Living conditions of children and parental well-being – Evidence from German data on life satisfaction. Discussion Paper No. 1200. *Institute for the Study of Labour, Bonn, Germany.*

³National Centre for Social Research (2013). Predicting Wellbeing. Report commissioned by the Department of Health.

⁴Clements, A., Fletcher, D., & Parry-Langdon, N. 2008. Three years on: Survey of the development and emotional wellbeing of children and young people. *Office for National Statistics*.

⁵Kiernan, K. E. & Huerta, M. C. (2008). Economic deprivation, maternal depression, parenting and children's cognitive and emotional development in early childhood. *British Journal of Sociology*, 59 (4), 783-806.

Is associated with broader positive outcomes

¹ONS (2013). Personal Wellbeing in the UK 2012/13 [Online]. Available at http://www.ons.gov.uk/ons/dcp171778_319478.pdf

²Helliwell and Putnam (2004). The Social Context of Wellbeing. Philosophical Transactions of the Royal Society Biological Sciences, 359, 1435-1446

³Fowler and Christakis (2008). Dynamic Spread of Happiness in a Large Social Network: Longitudinal Analysis over 20 Years in the Framingham Heart Study. *British Medical Journal*, 338.

⁴Lelkes (2006). Knowing What is Good for You. Centre for Analysis of Social Exclusion. CASEpaper 94.

⁵New Economics Foundation (2012). Wellbeing Evidence for Policy. Available at http://www.neweconomics.org/publications/entry/well-being-evidence-for-policy-a-review

⁶Novaco and Gonzales (2009). Commuting and Wellbeing. Available at http://www.its.uci.edu/its/publications/papers/JOURNALS/Novaco_Commuting-2.pdf

⁷British Medical Association (2012). Healthy Transport = Healthy Lives. Available at http://bma.org.uk/media/Files/PDFs/Working%20for%20change/Improving%20health/healthytransporthealthylives.pdf

⁸Ross and van Willigen (1997). Education and the Subjective Quality of Life. Journal of Health and Social Behaviour, 38, 275-297.

⁹ONS (2012). Measuring National Wellbeing, Education and Skills. Available at http://www.ons.gov.uk/ons/dcp171766_268091.pdf

¹⁰ONS (2013). Measuring National Wellbeing – What matters most to Personal Well-being? Available at http://www.ons.gov.uk/ons/dcp171766_312125.pdf

¹¹Lee and Maheswaran (2011). The health benefits of urban green spaces: a review of the evidence. Journal of Public Health, 33(2), 212-222

Affects how staff and health care providers work

¹Black C (2008) Dame Carol Black's Review of the Health of Britain's Working Age Population: Working for a healthier tomorrow. London:TSO

²Department of Health (2009) NHS Health and Well-being. Final Report, November 2009. London: Department of Health

³Van Stolk, C, Starkey, T, Shehabi, A, Hassan, E (2009) NHS Workforce Health and Wellbeing Review Staff Perception Research

http://www.nhshealthandwellbeing.org/pdfs/NHS HWB Survey Report Final.pdf - see Figure 27 p20 and 40 p28 Boorman S (2010) 'Health and well-being of the NHS workforce' in Journal of public mental health. Vol 9, issue 1 p4-7

5https://responsibilitydeal.dh.gov.uk/category/healthatwork-network/

⁶Maben J, Peccei R, Adams M, Robert G, Richardson A, Murrells T, Morrow E (2012) Exploring the relationship between patients' experiences of care and the influence of staff motivation, affect and wellbeing

⁷Raleigh VS, Hussey, D, Seccombe, I, Qi, R (2009) 'Do associations between staff and inpatient feedback have the potential for improving patient experience? An analysis of surveys in NHS acute trusts in England' in Quality and Safety in Health Care, 18, 5 p347-354

RAND Europe (2011). Use of outcomes metrics to measure quality in education and training of health care professionals: A scoping review of international experiences http://www.rand.org/content/dam/rand/pubs/working_papers/2012/RAND_WR883.pdf

Has implications for patient care practises and service

¹Raleigh VS, Hussey, D, Seccombe, I, Qi, R (2009) 'Do associations between staff and inpatient feedback have the potential for improving patient experience? An analysis of surveys in NHS acute trusts in England' in Quality and Safety in Health Care, 18, 5 p347-354

²Wasner M, Longacre C, Fegg MJ, Borasio GD (2005) 'Effects of spiritual care training for palliative care professionals' in Palliative Medicine March, 19 (2) p99-104

³Maben J, Peccei, R, Adams, M, Robert, G, Richardson, A, Murrells, T and Morrow E (2012) Exploring the relationship between patients' experiences of care and the influence of staff motivation, affect and wellbeing. National Institute for Health Research http://www.netscc.ac.uk/hsdr/projdetails.php?ref=08-1819-213

⁴Thin N (2010) Social Happiness – Theory into Policy and Practice. The Policy Press

Affects decisions about the range of local services

¹Department of Health (2012). Public Health Outcomes Framework. https://www.gov.uk/government/publications/healthy-lives-healthy-people-improving-outcomes-and-supporting-transparency

²Department of Health (2011). NHS Outcomes Framework. https://www.gov.uk/government/publications/nhs-outcomes-framework-2013-to-2014

3Department of Health (2012). Adult Social Care Outcomes Framework. https://www.gov.uk/government/publications/the-adult-social-care-outcomes-framework-2013-to-2014

⁴Department of Health (2012). A short guide to Health and Wellbeing Boards. http://healthandcare.dh.gov.uk/hwb-guide/

⁵Big Lottery Fund (2013). National Wellbeing Evaluation. http://www.biglotteryfund.org.uk/research/health-and-well-being/evaluating-well-being

Has implications for treatment decisions and costs

¹ONS (2012). Measuring National Wellbeing: Health. http://www.ons.gov.uk/ons/dcp171778_319478.pdf

What can we do about it?

¹new economics foundation (nef) (2011). Five Ways to Wellbeing. http://neweconomics.org/projects/five-ways-well-being

²Howarth, C et al forthcoming. See also C.M.A. Haworth (in press). The nature and nurture of wellbeing. In S.B. Malykh, Y. Kovas, & D. Gaysina (Eds.) Handbook of Contemporary Investigations in Behavioural Genetics. Russia. (NB: Published in Russian) and Haidt, J (2006) The Happiness Hypothesis: Finding Modern Truth in Ancient Wisdom, chapter 5 "The pursuit of Happiness'

³Davern, M., Cummins, R. A., & Stokes, M. (2007). Subjective wellbeing as an affective—cognitive construct. Journal of Happiness Studies, 8, 429–449.

What works to improve wellbeing

¹De Neve, Diener, Tay and Xuereb (2013)The objective benefits of subjective wellbeing

² Public Health England. Mental health and wellbeing: evidence reviews. Forthcoming.

³Anderson LM, Shinn C, Fullilove MT et al (2003). The effectiveness of early childhood development programs: A systematic review. *American Journal of Preventative Medicine*. Vol 24 (3).pp32-46.

⁴Cooke, A., Friedli, L., Coggins, T., Edmonds, N., Michaelson, J.,O'Hara, K., Snowden, L., Stansfield, J., Steuer, N., Scott-Samuel, A. (2011) Mental Wellbeing Impact Assessment, 3rd ed., London: National MWIA Collaborative.

⁵ CLES Consulting and new economics foundation, (2013). Big Lottery Fund National Wellbeing Evaluation: Final report. www.biglotteryfund.org.uk